# THE COVE AT YARMOUTH

### FF&E REFURBISHMENT

CONCEPTUAL DESIGN SCHEMES FINAL DIGITAL PACKAGE



hospitality resources & design





## Thank you for the opportunity...

This digital package presents conceptual design selections for the Suites and Townhouses at The Cove at Yarmouth.

All products are contract grade and selections have been curated specifically for The Cove at Yarmouth.

In addition to award winning hospitality design, HRD prides itself on project management and will be happy to provide and coordinate installation services for an additional fee.

#### LIVING ROOM CONCEPTUAL RENDERING





This rendering is for conceptual purposes only.

#### FABRIC PACKAGE

\*Note: All materials are contract-grade and suitable for a hospitality setting. Styles, colors, and patterns can be changed as desired.





SLEEPER SOFA FABRIC



SOFA ACCENT PILLOW FABRIC W/ SELF WELT



LIVING/DINING/KITCHEN WINDOW TREATMENT FABRIC



DINING CHAIR VINYL



LOUNGE CHAIR FABRIC



BEDROOM WINDOW TREATMENT FABRIC



BEDROOM CHAIR VINYL (EXISTING VINYL)



BEDROOM BOLSTER ACCENT PILLOW FABRIC




HEADBOARD VINYL

#### LIVING ROOM ELEMENTS & DETAILS









#### ACCENT PILLOWS

**18" x 18"** accent pillows adorning the sofa have a self welt, and are polyester filled with a zipper on the bottom.



Rectangular coffee table measures **38" W x 23" D x 18" H** and will have an HPL top and veneer at the balance. This style will have a single 5" horizontal slat on each side.

#### SLEEPER SOFA

The Zen Sleeper Sofa has a 7.5" thick luxury mattress with Z spring technology, making it the most supportive sleeper mattress offered. The mechanism is made of a heavy gauged steel designed with offset and

channel features that add durability and strength. A tight back sofa eliminates back cushions and increases structural longevity. The curved arms provide comfort and an updated silhouette. Sofa shown above measures 82" W x 38" D x 36" H.



#### ZEN

#### Mattress & Mechanism - Not Sold Separately

• Five Year Warranty

	MATTRESS			MECHANISM		
SIZE:	CHAIR	FULL	QUEEN	CHAIR	FULL	QUEEN
WIDTH:	24″	54″	60″	32″	62″	68″
HEIGHT:	8.5″	8.5″	8.5″	N/A	N/A	N/A
DEPTH:	75″	75″	75″	75″	75″	75″
COIL COUNT:	135	319	343	N/A	N/A	N/A

The Mattress is a luxury 8.5" thick (when manufactured, approximately 7.5" after compression) and 75" long with Z spring technology that provides the most supportive sleeper mattress offered. The patented design allows the mattress to rest in a closed position without crushing and prevents premature wear. "No uncomfortable bar in back" guaranteed for the life of the mattress. Dual innerspring consists of 13 gauge coils. CFR 1633 compliant.

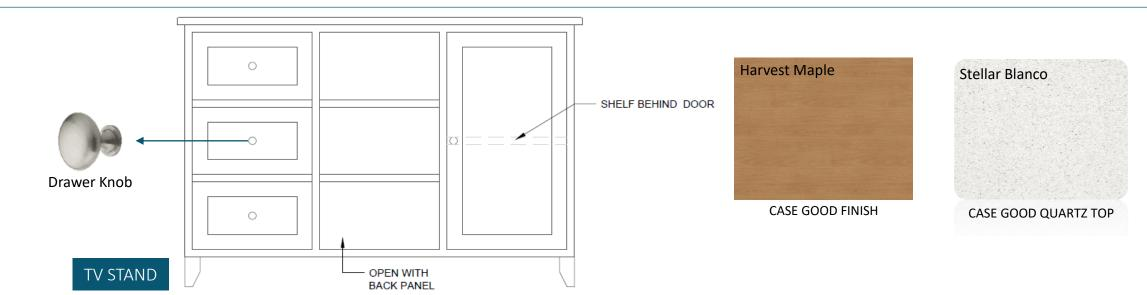
Contract mechanism is made of a heavy gauge steel designed with offset and channel-features that add durability and strength. Soft-lock and heavy gauge springs provide feather-touch open/close function. 1200D poly-decking provides a fortified sleep surface. Substantially thicker tubing resulting in greater strength. Double grip nylon handle with seven mounting screws. Engineered to encapsulate a zen pillow top mattress.

#### LIVING ROOM - CONTINUED ELEMENTS & DETAILS






All carpet options are comprised of 100% Solution Dyed Nylon fibers and secured with two backings, including a woven polypropylene primary backing. With a 32 oz. pile height, both options are ideal to withstand traffic in guest rooms.



TV stand measures **54**" W x **18**" D x **36**" H. The TV stand will have square eased edges and tapered feet. As shown above, TV chest will have drawers on left, open shelving in center, and door on right. Brushed nickel round knob hardware will be used on the door and drawers.

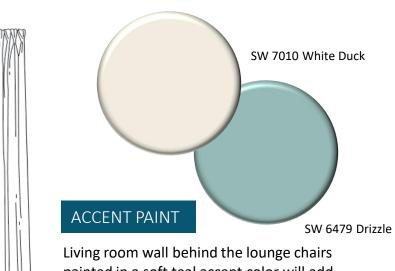
#### LIVING ROOM - CONTINUED ELEMENTS & DETAILS



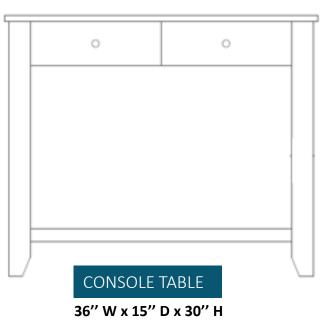




Pinch pleated drapery mounted to the wall will help with acoustics and soften the space. A beautifully printed blackout, with a solid cream sheer panel layered behind, will provide excellent privacy and room darkening qualities. Drapery will be ceiling height with no decorative hardware.



painted in a soft teal accent color will add visual interest by contrasting against crème adjacent walls.



#### KITCHEN CONCEPTUAL RENDERING





This rendering is for conceptual purposes only.

#### DINING ROOM & KITCHEN ELEMENTS & DETAILS







#### DINING CHAIR UPHOLSTERY

Existing dining chairs will be reupholstered with vinyl. Vinyl is a durable and versatile material with moisture resistant properties. The selection shown above has a polyester backing, 250,000 double rubs and is bleach cleanable, making it perfect for a dining room setting. Finish of dining chair shown is not existing finish.



This flooring passes the recommended static coefficient of friction for ADA walking surfaces, making it an ideal selection for both kitchens and bathrooms in ADA and non-ADA units, as it has a slip resistance above 0.5.

FLOORING - LVT



Shaker style cabinets are easy to clean and provide an updated look that continues to stand the test of time. Cream upper cabinets and navy-blue lower cabinets create interest and having lower cabinets in a darker color lessen the chances of them showing dirt and scuff marks from heavy use (see inspiration photo on right).

#### BEDROOM CONCEPTUAL RENDERING






Painting the headboard wall in the same soft blue accent that will be used in the living room, will provide a nice backdrop for the lighter crème case goods and headboard.

*This rendering is for conceptual purposes only.* 

#### BEDROOM ELEMENTS & DETAILS







Nightstand lamps include a USB port

MIRROR OVER DRESSER

40'' W x 30'' H.



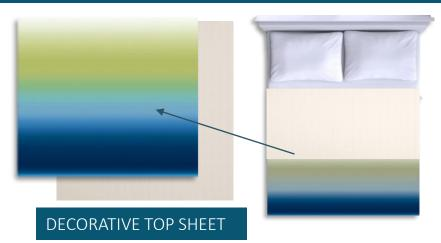
#### WINDOW TREATMENT

Pinch pleated drapery mounted to the ceiling will include a printed blackout, layered with solid cream sheer panels behind. Ceiling height treatment with no decorative hardware is preferred.



#### BEDROOM – CONTINUED ELEMENTS & DETAILS





Decorative top sheets can be printed with any design, implying a builtin scarf. Custom design is printed onto an off-white heavy pocket weave top sheet with  $\frac{1}{2}$ " quilted squares and can be custom-colored.



#### SIX DRAWER DRESSER

Six drawer dresser measures **48** " W x **20**" D x **36**" H. It will have the same drawer knobs and style details as the nightstands.

#### WARDROBE & STORAGE

Wardrobe located in the ADA units has 2 doors, a brushed nickel door pull, and measures **36" W x 24" D x 72" H** to accommodate ADA turning radius. Finish, side detail, and base to match dresser. Wardrobe will include anti tipping mechanism for guest safety.





BEDROOM CHAIR UPHOLSTERY

White Cypress

#### **BEDROOM CASEGOODS FINISH**



Nightstand option measure **18" W x 18" D x 26" H** (in Suites) and **12" W x 18" D x 26" H** (in Townhomes). Style shown include a high-pressure laminate top (HPL) with veneer on the balance, and a satin nickel drawer knob. The base can be a tapered leg with a shelf on bottom, or a base that resembles metal in a dark finish.

#### MAIN BATHROOM VANITY CONCEPTUAL RENDERING





This rendering is for conceptual purposes only.

#### BATHROOM ELEMENTS & DETAILS

VANITY





#### Vanity Mirror Sizes: Main Bathroom – 48" x 36" Entry Guest Bathroom – 24" x 36" ADA Main bathroom - size TBD



Bathroom vanity has shelf on bottom for towel storage. Painting it the same color as the kitchen cabinets will make the space feel cohesive.



A vanity mirror with integrated LED lighting eliminates the need for an overhead vanity light. The lighting placed on entire perimeter, rather than only overhead, provides an overall better quality and brighter lighting for guests.



Vanity mirror in ADA guest rooms to have lighting on sides only, due to ADA mirror requirements



#### FLOORING - LVT

This flooring passes the recommended static coefficient of friction for ADA walking surfaces, making it an ideal selection for both kitchens and bathrooms in ADA and non-ADA units, as it has a slip resistance above 0.5.

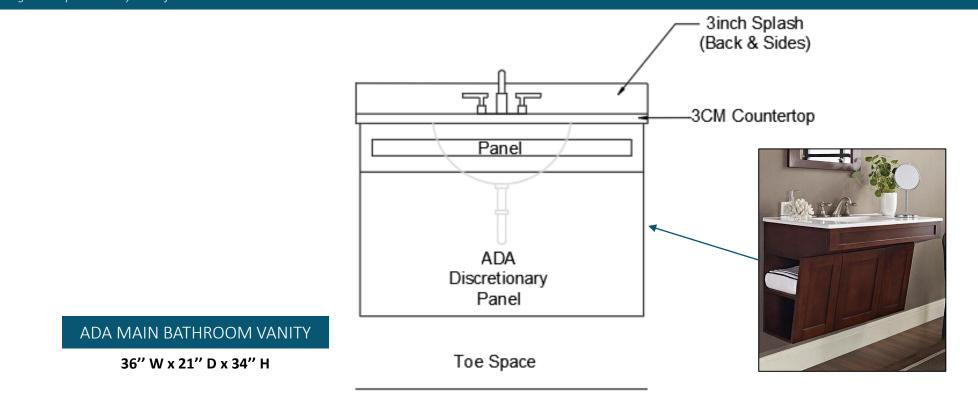


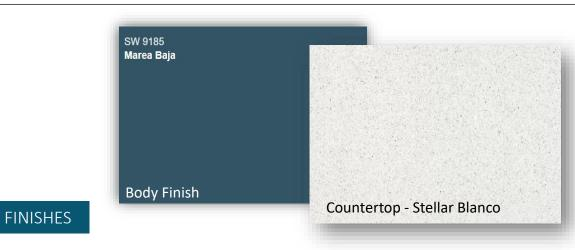
VANITY FAUCET FOR BATHROOM

#### MAIN BATHROOM VANITY – ADA UNIT

\*Note: All vanities and hardware will be provided by General Contractor. The below drawings are for conceptual purposes only, final drawing will be produced by manufacturer.



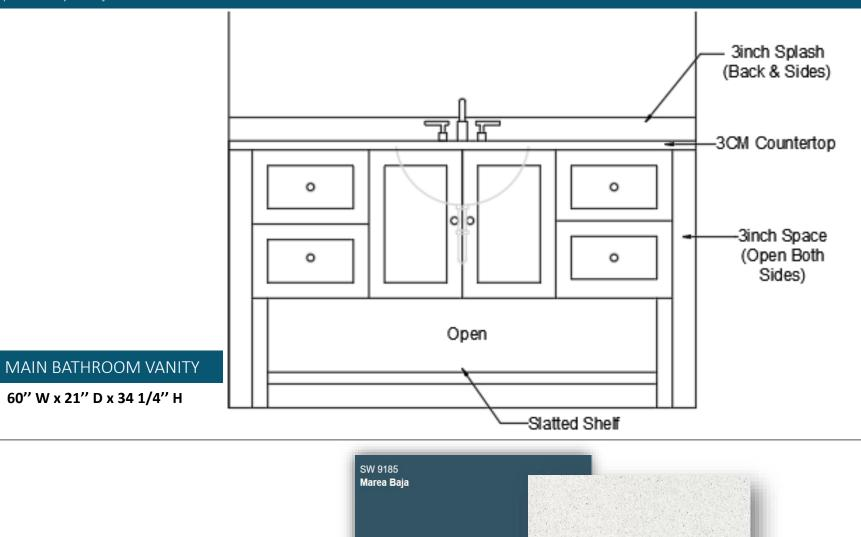




MAIN BATHROOM VANITY – STANDARD UNIT

\*Note: All vanities and hardware will be provided by General Contractor. The below drawings are for conceptual purposes only, final drawing will be produced by manufacturer.





Countertop - Stellar Blanco

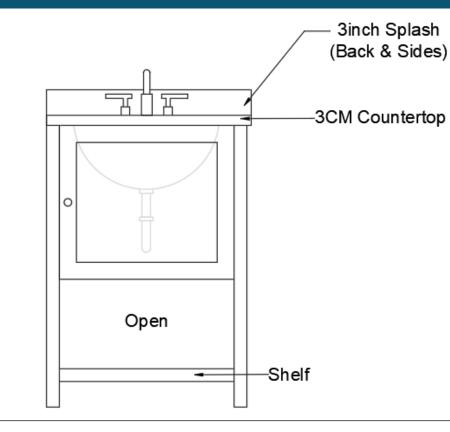
Body Finish

FINISHES

#### GUEST BATHROOM VANITY

\*Note: All vanities and hardware will be provided by General Contractor. The below drawing is for conceptual purposes only, final drawing will be produced by manufacturer.





#### GUEST BATHRROOM VANITY

24" W x 21" D x 34 1/4" H



## Your peace of mind is important ...

- Product specified will meet local and federal codes required for vacation ownership and hotels.
- Interior finishes offer ease of clean-ability for health conscious staff and guests.
- HRD sources only contract grade upholstery fabrics that have specialized finishes for enhanced cleaning.
- HRD's efficiency in procurement and planning for installations minimizes inconvenience to guests with less stress on your staff.

# We Thank You

and look forward to a successful collaboration!



hospitality resources & design

919 Outer Road, Suite A Orlando, FL 32814

P. (407) 855-0350

www.hrdorlando.com